

#### **GETTING STARTED**



#### Download the app

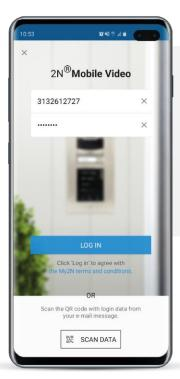


Congratulations for choosing the 2N® Mobile Video service! You can now be available for your guests 24/7, even if you're not at home.

To use 2N® Mobile Video, you first need to download the app from **Google Play.** 



#### Log in



Log in with the **credentials** or scan the **QR code** received in an email from your account administrator.

If you choose to use the QR code, you must allow access to the phone's camera.

#### A FEW MORE NECESSARY STEPS



# Grant the app all permissions



The app will prompt you to allow access to your **phone's microphone** and its **storage** so that images from the camera can be collected during a call. It will also ask you to **manage phone calls** so that you don't have two concurrent calls.

You can change your choice later in the app's configuration.

#### Get familiar with the screen

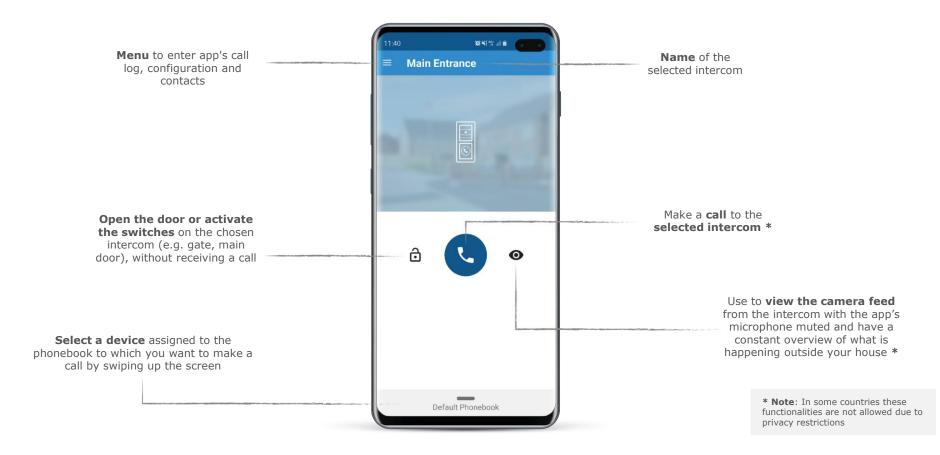


The first time you login, the app will provide you with a 3-screen tutorial.

Just review and swipe each screen and finish by **tapping on** "**I UNDERSTAND**" to enter the app's interface.

#### **HOME PAGE**





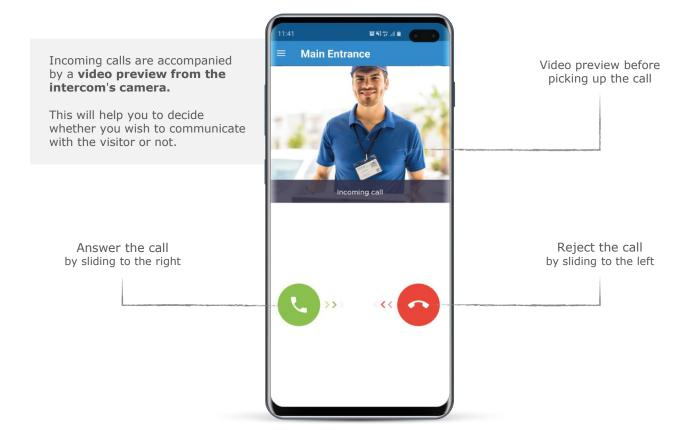
### **MENU**





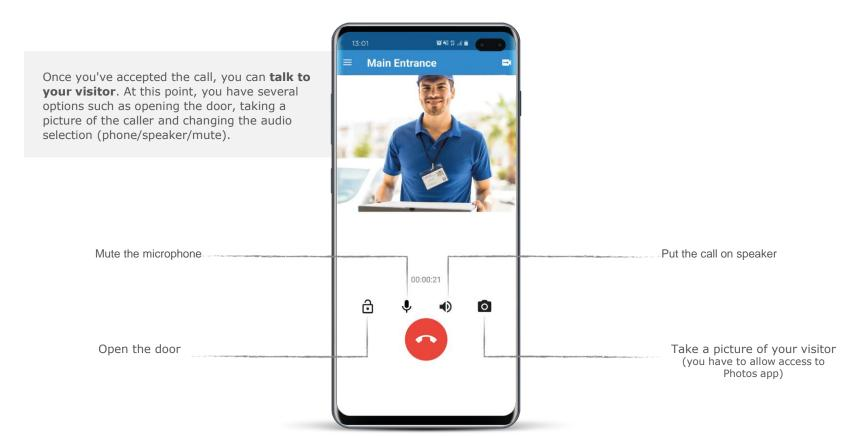
### **INCOMING CALLS**





#### **ACTIVE CALLS**





#### **ACTIVATING THE SWITCHES**



Open the door or activate other switches remotely

Choose if you want to **unlock the selected** door or **activate other switches** 



2N® Mobile Video allows you not only to open the selected door, but also to **activate other switches** (please contact your administrator to enable this functionality). You can turn on the lights or trigger an alarm from your mobile phone.

To **increase your security**, you have to confirm which door do you wish to open.

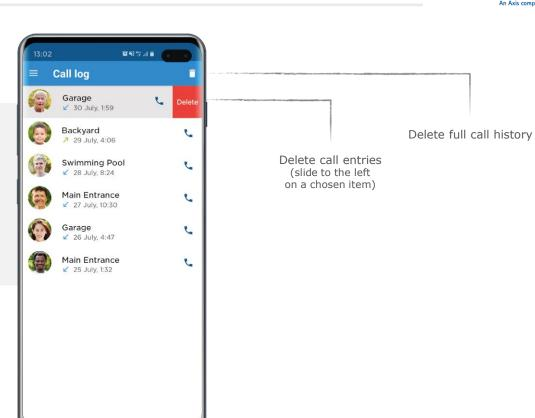
#### **CALL LOG**



# See a complete list of incoming and outgoing calls

Incoming calls are accompanied with **up to 3 snapshots from the camera.** Click on the image in the call log to view other snapshots.

In addition, you can set it up so that the intercom sends the **person's image to your email**.



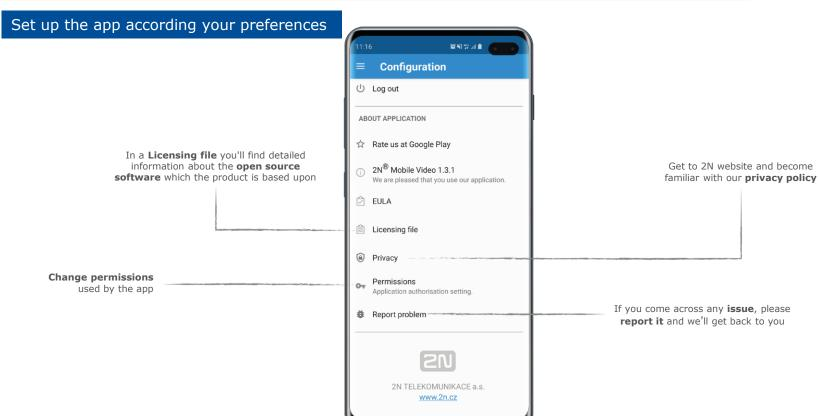
## **CONFIGURATION (1)**



#### Set up the app according your preferences (2) ¥[ 40; ...] ■ 11:16 Select a ringtone that you like from your phone's sounds Configuration Allow or turn off vibrations NOTIFICATION during an incoming call Phone ringtone Default (Pluto) □ Vibrations MY ACCOUNT Log out from the app ( Log out whenever you want to ABOUT APPLICATION Rate us at Google Play 2N<sup>®</sup> Mobile Video 1.3.1 We are pleased that you use our application. We would be happy if you would take □ EULA a moment to rate our app and tell us your suggestions for improvements i Licensing file The End User Licence Privacy Agreement for 2N software is easily accessible from the app Permissions Application authorisation setting.

## **CONFIGURATION (2)**





#### **OTHER USEFUL FEATURES**



#### Try advantages of an external camera

Optionally, you can access an external camera through your 2N® Mobile Video app. This gives you the advantage of monitoring a wider area to make sure that you see all the visitors and that they have actually left your property.

For more information contact your administrator.



Switch between the intercom camera and an external camera



